

## **Product Description**

Pioneering GTPase and Oncogene Product Development since 2010

## HUMAN CD56 PROTEIN, HIS TAG

货号: 11242 产品全名: 人 CD56 蛋白 规格: 10/50/100 μg 基因符号 NCAM1;CD56;MSK39;NCAM 目标蛋白: CD56 **UNIPROT ID:** P13591

描述: Recombinant Human CD56 Protein with C-terminal 6xHis tag

背景: This gene encodes a cell adhesion protein which is a member of the immunoglobulin superfamily. The encoded protein is involved in cell-to-cell interactions as well as cell-matrix interactions during development and differentiation. The encoded protein plays a role in the development of the nervous system by regulating neurogenesis, neurite outgrowth, and cell migration. This protein is also involved in the expansion of T lymphocytes, B lymphocytes and natural killer (NK) cells which play an important role in immune surveillance. This protein plays a role in signal transduction by interacting with fibroblast growth factor receptors, N-cadherin and other components of the extracellular matrix and by triggering signalling cascades involving FYN-focal adhesion kinase (FAK), mitogen-activated protein kinase (MAPK), and phosphatidylinositol 3-kinase (PI3K). One prominent isoform of this gene, cell surface molecule CD56, plays a role in several myeloproliferative disorders such as acute myeloid leukemia and differential expression of this gene is associated with differential disease progression. For example, increased expression of CD56 is correlated with lower survival in acute myeloid leukemia patients whereas increased severity of COVID-19 is correlated with decreased abundance of CD56-expressing NK cells in peripheral blood. Alternative splicing results in multiple transcript variants encoding distinct protein isoforms.

## 物种/宿主: HEK293

分子量: The protein has a predicted molecular mass of 77.0 kDa after removal of the signal peptide.The apparent molecular mass of CD56-His is approximately 100-130 kDa due to glycosylation.

分子特征: CD56(Leu220-Gly718) 6×His tag

纯化: The purity of the protein is greater than 90% as determined by SDS-PAGE and Coomassie blue staining.

**Formulation & Reconstitution:** Lyophilized from nanodisc solubilization buffer (20 mM Tris-HCl, 150 mM NaCl, pH 8.0). Normally 5% – 8% trehalose is added as protectants before lyophilization.

储存和运输:Store at -20°C to -80°C for 12 months in lyophilized form. After reconstitution, if not intended for use within a month, aliquot and store at -80°C (Avoid repeated freezing and thawing). Lyophilized proteins are shipped at ambient temperature.



## **Product Description**

Pioneering GTPase and Oncogene Product Development since 2010

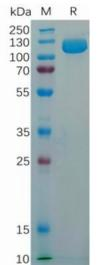
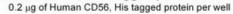


Figure 1. Human CD56 Protein, His Tag on SDS-PAGE under reducing condition.

Human CD56, His Tagged protein ELISA



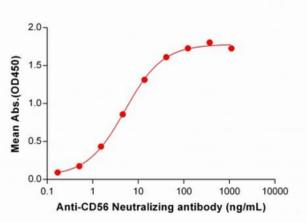


Figure 2. ELISA plate pre-coated by 2 µg/ml (100 µl/well) Human CD56 Protein, His Tag (11242) can bind Anti-CD56 Neutralizing antibody 28102 in a linear range of 0.51-41.15 ng/mL.