

Product Description

Pioneering GTPase and Oncogene Product Development since 2010

PF4 RABBIT MAB

货号: N263491

产品全名: PF4 兔单克隆抗体

基因符号 C-X-C motif chemokine 4; CXCL4; Iroplact; OncostatinA; PF4; Platelet factor 4; SCYB4; short form; Small inducible cytokine subfamily

member 4

UNIPROT ID: P02776

背景: Released during platelet aggregation. Neutralizes the anticoagulant effect of heparin because it binds more strongly to heparin than to the chondroitin-4-sulfate chains of the carrier molecule. Chemotactic for neutrophils and monocytes. Inhibits endothelial cell proliferation, the short form is a more potent inhibitor than the longer form.

抗原: A synthetic peptide of human PF4

经过测试的应用: WB,IHC-P,IP

推荐稀释比: WB: 1/500-1/1000 IHC: 1/50-1/100 IP: 1/20

种属反应性: Rabbit

克隆性: Rabbit Monoclonal

克隆编号: RO2-1E3

分子量: Calculated MW: 11 kDa; Observed MW: 11 kDa

亚型: IgG

纯化: Affinity Purified 种属反应性: Human,Rat

成分: PBS (without Mg2+ and Ca2+), pH 7.3 containing 50% glycerol,

0.5% BSA and 0.02% sodium azide

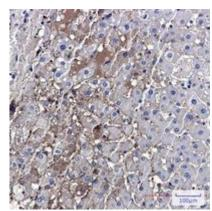
研究领域: Immunology

储存和运输: Store at -20°C. Avoid repeated freezing and thawing




Product Description


Pioneering GTPase and Oncogene Product Development since 2010



Immunohistochemistry analysis of paraffin-embedded liver cancer and temperature Sodium Citrate pH 6.0 was used for antigen retrieval.



using PF4 antibody. High-pressure Western blot analysis of PF4 in rat spleen lysates using PF4 antibody.



Western blot analysis of PF4 in A549, HL-60 lysates using PF4 antibody.