

Product Description

Pioneering GTPase and Oncogene Product Development since 2010

NDUFA4 RABBIT PAB

货号: S220735

产品全名: NDUFA4 兔多抗

基因符号 MLRQ; CI-9k; COXFA4; MISTR1; MRCAF1; CI-MLRQ; MC4DN21

UNIPROT ID: 000483 (Gene Accession - NP_002480)

背景: The protein encoded by this gene belongs to the complex I 9kDa subunit family. Mammalian complex I of mitochondrial respiratory chain is composed of 45 different subunits. This protein has NADH dehydrogenase activity and oxidoreductase activity. It transfers electrons from NADH to the respiratory chain. The immediate electron acceptor for the enzyme is believed to be ubiquinone.

抗原: Synthetic peptide of human NDUFA4

经过测试的应用: ELISA, WB, IHC

推荐稀释比: IHC: 50-200;WB: 1000-5000;ELISA: 5000-10000

种属反应性: Rabbit 克隆性: Rabbit Polyclonal

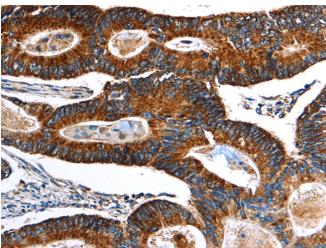
亚型: Immunogen-specific rabbit IgG 纯化: Antigen affinity purification

种属反应性: Human, Mouse

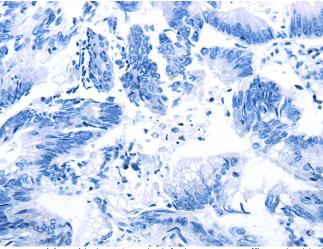
成分: PBS (without Mg2+ and Ca2+), pH 7.4, 150 mM NaCl, 0.05% Sodium Azide and 40% glycerol

研究领域: Metabolism

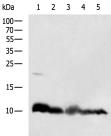
储存和运输: Store at -20°C. Avoid repeated freezing and thawing



Immunohistochemistry analysis of paraffin embedded Human colon cancer tissue using 220735(NDUFA4 Antibody) at a dilution of Human colon cancer tissue is first treated with the synthetic peptide 1/40(Cytoplasm).



and then with 220735(Anti-NDUFA4 Antibody) at dilution 1/40.



Gel: 12%SDS-PAGE, Lysate: 40 µg; Lane 1-5: SKOV3, Hela, 293T, HepG2, Jurkat cell lysates; Primary antibody: 220735(NDUFA4 Antibody) at dilution 1/500; Secondary antibody: HRP-conjugated Goat anti rabbit IgG at 1/5000

Exposure time: 1 second