

Product Description

Pioneering GTPase and Oncogene Product Development since 2010

MAN1A2 RABBIT PAB

货号: S219591

产品全名: MANIA2 兔多抗

基因符号 MANIB

UNIPROT ID: O60476 (Gene Accession - BC063300)

背景: Alpha-mannosidases function at different stages of N-glycan maturation in mammalian cells. See MAN2A1 (MIM 154582) for general

information

抗原: Fusion protein of human MAN1A2

经过测试的应用: ELISA, WB, IHC

推荐稀释比: IHC: 50-200;WB: 1000-5000;ELISA: 5000-10000

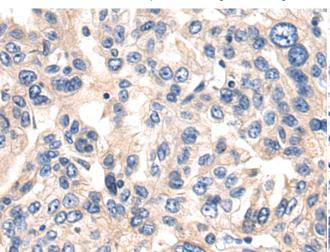
种属反应性: Rabbit 克隆性: Rabbit Polyclonal

亚型: Immunogen-specific rabbit IgG 纯化: Antigen affinity purification 种属反应性: Human, Mouse

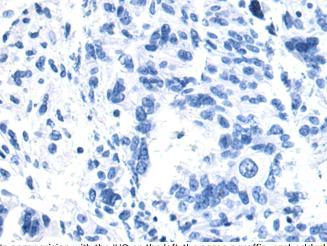
成分: PBS (without Mg2+ and Ca2+), pH 7.4, 150 mM NaCl, 0.05% Sodium Azide and 40% glycerol

研究领域: Signal Transduction, Metabolism


储存和运输: Store at -20°C. Avoid repeated freezing and thawing



Immunohistochemistry analysis of paraffin embedded Human breast cancer tissue using 219591(MAN1A2 Antibody) at a dilution of 1/80(Cytoplasm).



In comparision with the IHC on the left, the same paraffin-embedded Human breast cancer tissue is first treated with the fusion protein and then with 219591(Anti-MAN1A2 Antibody) at dilution 1/80.



Gel: 8%SDS-PAGE, Lysate: 40 μg; Lane: Mouse skin tissue lysate;

Primary antibody: 219591 (MAN1A2 Antibody) at dilution 1/1000; Secondary antibody: HRP-conjugated Goat anti rabbit IgG at 1/5000

dilution;

Exposure time: 20 seconds