

## **Product Description**

Pioneering GTPase and Oncogene Product Development since 2010

## **ITGAV RABBIT PAB**

货号: S221700

产品全名: ITGAV 兔多抗

基因符号 CD51; MSK8; VNRA; VTNR

UNIPROT ID: P06756 (Gene Accession - NP\_002201)

背景: The product of this gene belongs to the integrin alpha chain family. Integrins are heterodimeric integral membrane proteins composed of an alpha subunit and a beta subunit that function in cell surface adhesion and signaling. The encoded preproprotein is proteolytically processed to generate light and heavy chains that comprise the alpha V subunit. This subunit associates with beta 1, beta 3, beta 5, beta 6 and beta 8 subunits. The heterodimer consisting of alpha V and beta 3 subunits is also known as the vitronectin receptor. This integrin may regulate angiogenesis and cancer progression. Alternative splicing results in multiple transcript variants. Note that the integrin alpha 5 and integrin alpha V subunits are encoded by distinct genes.

抗原: Synthetic peptide of human ITGAV

经过测试的应用: ELISA, IHC

推荐稀释比: IHC: 25-50; ELISA: 5000-10000

种属反应性: Rabbit

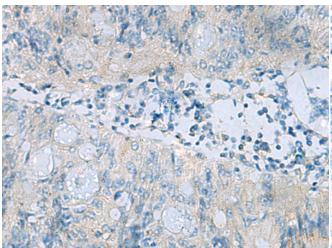
克隆性: Rabbit Polyclonal

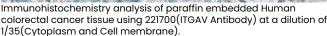
亚型: Immunogen-specific rabbit IgG 纯化: Antigen affinity purification 种属反应性: Human, Mouse

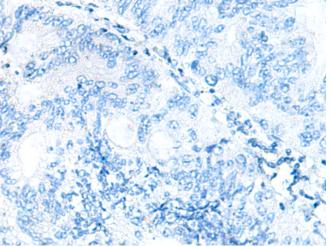
成分: PBS (without Mg2+ and Ca2+), pH 7.4, 150 mM NaCl, 0.05% Sodium Azide and 40% glycerol

研究领域: Cardiovascular, Stem Cells

储存和运输: Store at -20°C. Avoid repeated freezing and thawing







In comparision with the IHC on the left, the same paraffin-embedded Human colorectal cancer tissue is first treated with the synthetic peptide and then with 221700(Anti-ITGAV Antibody) at dilution 1/35.