

Product Description

Pioneering GTPase and Oncogene Product Development since 2010

HSC70 RABBIT MAB

货号: N262363

产品全名: Hsc70 兔单克隆抗体

基因符号 Heat shock cognate 71 kDa protein (Heat shock 70 kDa protein 8)

UNIPROT ID: P11142

背景: Acts as a repressor of transcriptional activation. Inhibits the transcriptional coactivator activity of CITED1 on Smad-mediated transcription. Chaperone. Component of the PRP19-CDC5L complex that forms an integral part of the spliceosome and is required for activating pre-mRNA splicing.

抗原: A synthetic peptide of human Hsc70

经过测试的应用:WB,IHC-P,IP

推荐稀释比: WB: 1/500-1/1000 IHC: 1/50-1/100 IP: 1/20

种属反应性: Rabbit

克隆性: Rabbit Monoclonal

克隆编号: R07-1B7

分子量: Calculated MW: 71 kDa; Observed MW: 71 kDa

亚型: IgG

纯化: Affinity Purified

种属反应性: Human, Mouse and Rat,Hamster

成分: PBS (without Mg2+ and Ca2+), pH 7.3 containing 50% glycerol,

0.5% BSA and 0.02% sodium azide

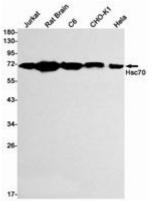
研究领域: Signal Transduction

储存和运输: Store at -20°C. Avoid repeated freezing and thawing

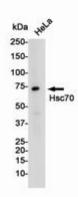


Product Description


Pioneering GTPase and Oncogene Product Development since 2010



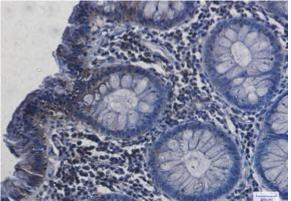
Western blot analysis of Hsc70 in Jurkat, rat Brain, C6, CHO-K1, Hela Iysates using Hsc70 antibody



Western blot analysis of Hsc70 in cancer using Hsc70 Hela lysates using Hsc70 antibody. antibody. High-pressure and



Western blot analysis of Hsc70 in mouse heart, 3T3 lysates using Hsc70 antibody.



Immunohistochemistry analysis of paraffin-embedded Human colon cancer using Hsc70 antibody.High-pressure and temperature Sodium Citrate pH 6.0 was used for antigen retrieval.