

Product Description

Pioneering GTPase and Oncogene Product Development since 2010

HDAC4 RABBIT PAB

货号: S221360

产品全名: HDAC4 兔多抗

基因符号 HD4; AHO3; BDMR; HDACA; HA6116; HDAC-4; HDAC-A; NEDCHF; NEDCHID

UNIPROT ID: P56524 (Gene Accession - NP_006028)

背景: Histones play a critical role in transcriptional regulation, cell cycle progression, and developmental events. Histone acetylation/deacetylation alters chromosome structure and affects transcription factor access to DNA. The protein encoded by this gene belongs to class II of the histone deacetylase/acuc/apha family. It possesses histone deacetylase activity and represses transcription when tethered to a promoter. This protein does not bind DNA directly, but through transcription factors MEF2C and MEF2D. It seems to interact in a multiprotein complex with RbAp48 and HDAC3.

抗原: Synthetic peptide of human HDAC4

经过测试的应用: ELISA, IHC

推荐稀释比: IHC: 50-100; ELISA: 5000-10000

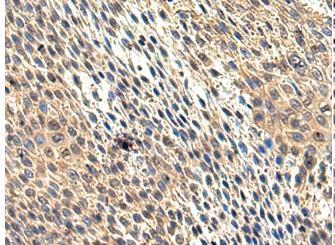
种属反应性: Rabbit 克隆性: Rabbit Polyclonal

亚型: Immunogen-specific rabbit IgG 纯化: Antigen affinity purification 种属反应性: Human, Mouse, Rat

成分: PBS (without Mg2+ and Ca2+), pH 7.4, 150 mM NaCl, 0.05% Sodium Azide and 40% glycerol

研究领域: Epigenetics and Nuclear Signaling, Cardiovascular, Signal Transduction

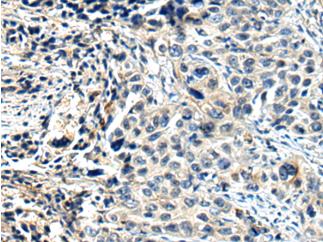
储存和运输: Store at -20°C. Avoid repeated freezing and thawing



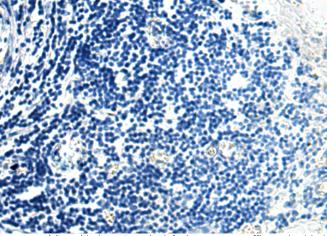
Immunohistochemistry analysis of paraffin embedded Human lung cancer tissue using 221360(HDAC4 Antibody) at a dilution of 1/40(Cytoplasm).



In comparision with the IHC on the left, the same paraffin-embedded Human lung cancer tissue is first treated with the synthetic peptide and then with 221360(Anti-HDAC4 Antibody) at dilution 1/40.



The image on the left is immunohistochemistry of paraffinembedded Human esophagus cancer tissue using 221360(Anti-HDAC4 Antibody) at a dilution of 1/40.



In comparision with the IHC on the left, the same paraffin-embedded Human esophagus cancer tissue is first treated with synthetic peptide and then with D262917(Anti-HDAC4 Antibody) at dilution



Product Description

Pioneering GTPase and Oncogene Product Development since 2010