

Product Description

Pioneering GTPase and Oncogene Product Development since 2010

GALNT3 RABBIT PAB

货号: S219459

产品全名: GALNT3 兔多抗

基因符号 HHS; HFTC; HFTC1; GalNAc-T3

UNIPROT ID: Q14435 (Gene Accession - BC113565)

背景: This gene encodes UDP-GalNAc transferase 3, a member of the GalNAc-transferases family. This family transfers an N-acetyl galactosamine to the hydroxyl group of a serine or threonine residue in the first step of O-linked oligosaccharide biosynthesis. Individual GalNAc-transferases have distinct activities and initiation of O-glycosylation is regulated by a repertoire of GalNAc-transferases. The protein encoded by this gene is highly homologous to other family members, however the enzymes have different substrate specificities. [provided by RefSeq, Jul 2008]

抗原: Fusion protein of human GALNT3

经过测试的应用: ELISA, IHC

推荐稀释比: IHC: 50-200; ELISA: 5000-10000

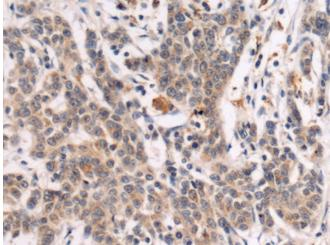
种属反应性: Rabbit 克隆性: Rabbit Polyclonal

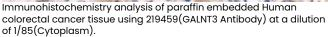
亚型: Immunogen-specific rabbit IgG 纯化: Antigen affinity purification 种属反应性: Human, Mouse

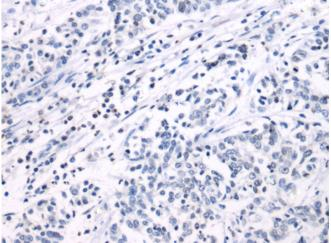
成分: PBS (without Mg2+ and Ca2+), pH 7.4, 150 mM NaCl, 0.05% Sodium Azide and 40% glycerol

研究领域: Cell Biology

储存和运输: Store at -20°C. Avoid repeated freezing and thawing







In comparision with the IHC on the left, the same paraffin-embedded Human colorectal cancer tissue is first treated with the fusion protein and then with 219459(Anti-GALNT3 Antibody) at dilution 1/85.