

Product Description

Pioneering GTPase and Oncogene Product Development since 2010

DPPA4 RABBIT PAB

货号: S221327

产品全名: DPPA4 兔多抗 基因符号 2410091M23Rik

UNIPROT ID: Q7L190 (Gene Accession - NP_060659)

背景: This gene encodes a nuclear factor that is involved in the maintenance of pluripotency in stem cells and essential for embryogenesis. The encoded protein has a scaffold-attachment factor A/B, acinus and PIAS (SAP) domain that binds DNA and is thought to modify chromatin. Mice with a homozygous knockout of the orthologous gene die during late embryonic development or within hours after birth. Knockout embryos are normal in size at embryonic day 18.5 but exhibit skeletal and lung tissue abnormalities. This gene, when mutated, is highly expressed in embryonal carcinomas, pluripotent germ cell tumors, and other cancers and is thought to play an important role in tumor progression. Multiple pseudogenes of this gene have been identified. Alternative splicing results in multiple transcript variants.

抗原: Synthetic peptide of human DPPA4

经过测试的应用: ELISA, IHC

推荐稀释比: IHC: 40-200; ELISA: 5000-10000

种属反应性: Rabbit

克隆性: Rabbit Polyclonal

亚型: Immunogen-specific rabbit IgG 纯化: Antigen affinity purification

种属反应性: Human

成分: PBS (without Mg2+ and Ca2+), pH 7.4, 150 mM NaCl, 0.05% Sodium Azide and 40% glycerol

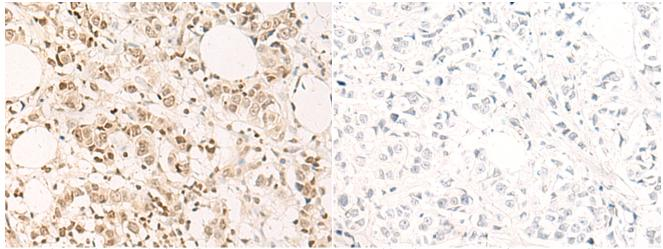
研究领域: Stem Cells, Developmental Biology

储存和运输: Store at -20°C. Avoid repeated freezing and thawing



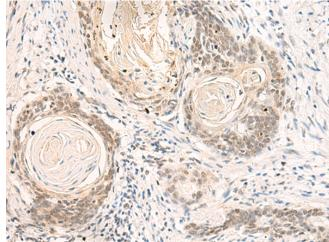
Product Description

Pioneering GTPase and Oncogene Product Development since 2010

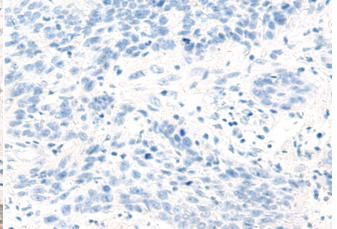


Immunohistochemistry analysis of paraffin embedded Human breast cancer tissue using 221327(DPPA4 Antibody) at a dilution of 1/55(Nucleus).

In comparision with the IHC on the left, the same paraffin-embedded Human breast cancer tissue is first treated with the synthetic peptide and then with 221327(Anti-DPPA4 Antibody) at dilution 1/55.



The image on the left is immunohistochemistry of paraffinembedded Human esophagus cancer tissue using 221327(Anti-DPPA4 Antibody) at a dilution of 1/55.



In comparision with the IHC on the left, the same paraffin-embedded Human esophagus cancer tissue is first treated with synthetic peptide and then with D262869(Anti-DPPA4 Antibody) at dilution