

COX5B RABBIT MAB

货号: N262060

产品全名: COX5B 兔单克隆抗体

基因符号 COX5B; Cytochrome c oxidase subunit 5B; mitochondrial;
Cytochrome c oxidase polypeptide Vb

UNIPROT ID: P10606

背景: This protein is one of the nuclear-coded polypeptide chains of cytochrome c oxidase, the terminal oxidase in mitochondrial electron transport.

抗原: A synthetic peptide of human COX5B

经过测试的应用: WB,IHC-F,IHC-P,ICC/IF,IP

推荐稀释比: WB: 1/500-1/1000 IHC: 1/50-1/100 IF: 1/50-1/200 IP: 1/20

种属反应性: Rabbit

克隆性: Rabbit Monoclonal

克隆编号: R01-911

分子量: Calculated MW: 14 kDa; Observed MW: 14 kDa

亚型: IgG

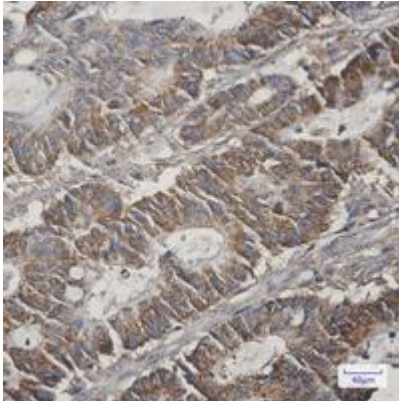
纯化: Affinity Purified

种属反应性: Human, Mouse and Rat

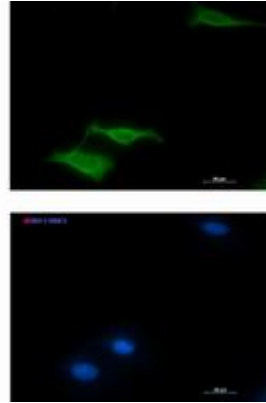
成分: PBS (without Mg²⁺ and Ca²⁺), pH 7.3 containing 50% glycerol, 0.5% BSA and 0.02% sodium azide

研究领域: Tags & Cell Markers

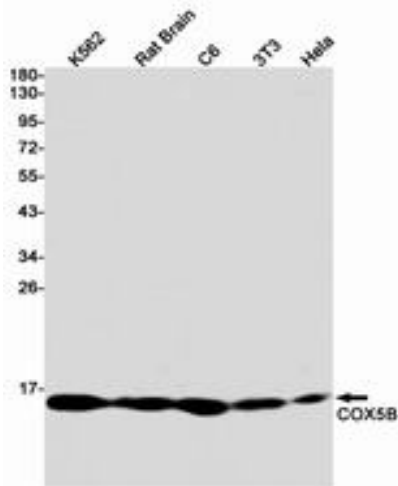
储存和运输: Store at -20°C. Avoid repeated freezing and thawing



Immunohistochemistry analysis of paraffin-embedded Human colon cancer tissue using COX5B antibody. High-pressure and temperature Sodium Citrate pH 6.0 was used for antigen retrieval.



Immunocytochemistry analysis of COX5B (green) in LNcap using COX5B antibody, and DAPI (blue).



Western blot analysis of COX5B in K562, rat Brain, C6, 3T3, Hela lysates using COX5B antibody.