

Product Description

Pioneering GTPase and Oncogene Product Development since 2010

ACVR1B RABBIT PAB

货号: S213382

产品全名: ACVRIB 兔多抗

基因符号 ALK4; SKR2; ACTRIB; ACVRLK4

UNIPROT ID: P36896 (Gene Accession - NP_064733)

背景: This gene encodes an activin A type IB receptor. Activins are dimeric growth and differentiation factors which belong to the transforming growth factor-beta (TGF-beta) superfamily of structurally related signaling proteins. Activins signal through a heteromeric complex of receptor serine kinases which include at least two type I and two type II receptors. This protein is a type I receptor which is essential for signaling. Mutations in this gene are associated with pituitary tumors. Alternate splicing results in multiple transcript variants.

抗原: Synthetic peptide of human ACVRIB

经过测试的应用: ELISA, IHC

推荐稀释比: IHC: 25-100; ELISA: 1000-2000

种属反应性: Rabbit

克隆性: Rabbit Polyclonal

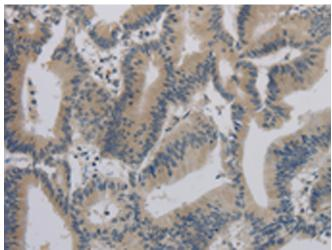
亚型: Immunogen-specific rabbit IgG 纯化: Antigen affinity purification

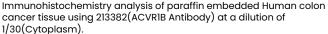
种属反应性: Human

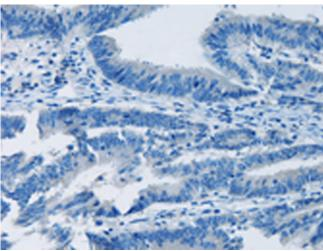
成分: PBS (without Mg2+ and Ca2+), pH 7.4, 150 mM NaCl, 0.05% Sodium Azide and 40% glycerol

研究领域: Signal Transduction

储存和运输: Store at -20°C. Avoid repeated freezing and thawing







Immunohistochemistry analysis of paraffin embedded Human colon In comparision with the IHC on the left, the same paraffin-embedded Human colon cancer tissue is first treated with the synthetic peptide and then with 213382(Anti-ACVR1B Antibody) at dilution 1/30.